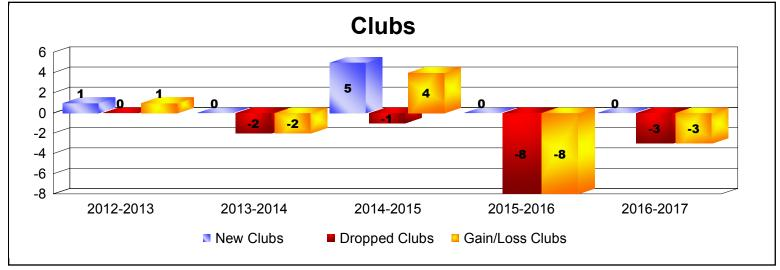
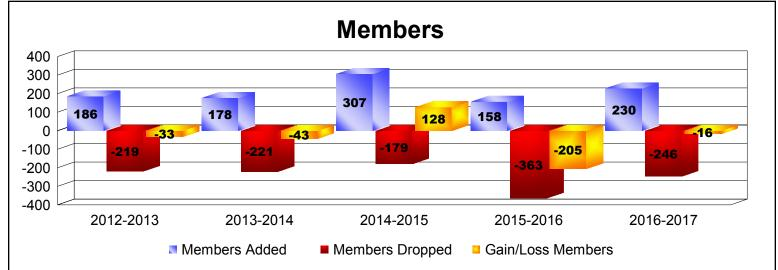
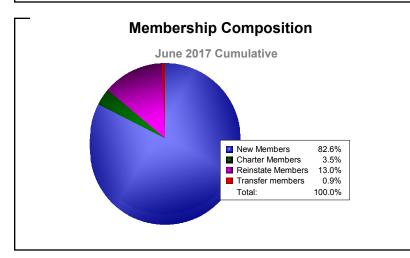
District LC 12

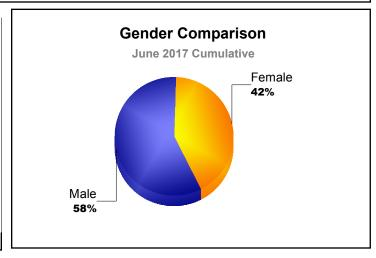
As of June 2017 Cumulative

Year	New Clubs	Dropped Clubs	Gain/ Loss Clubs	New Members	Charter Members	Reinstate Members	Transfer Members	Total Member Added	Total Members Dropped	Gain/ Loss Members
2012-2013	1	0	1	150	27	6	3	186	-219	-33
2013-2014	0	-2	-2	167	0	9	2	178	-221	-43
2014-2015	5	-1	4	180	120	5	2	307	-179	128
2015-2016	0	-8	-8	144	3	3	8	158	-363	-205
2016-2017	0	-3	-3	190	8	30	2	230	-246	-16
Average	1	-3	-2	166	32	11	3	212	-246	-34









MBR0065 Page 1 of 1 7/21/2017 12:50:48PM